

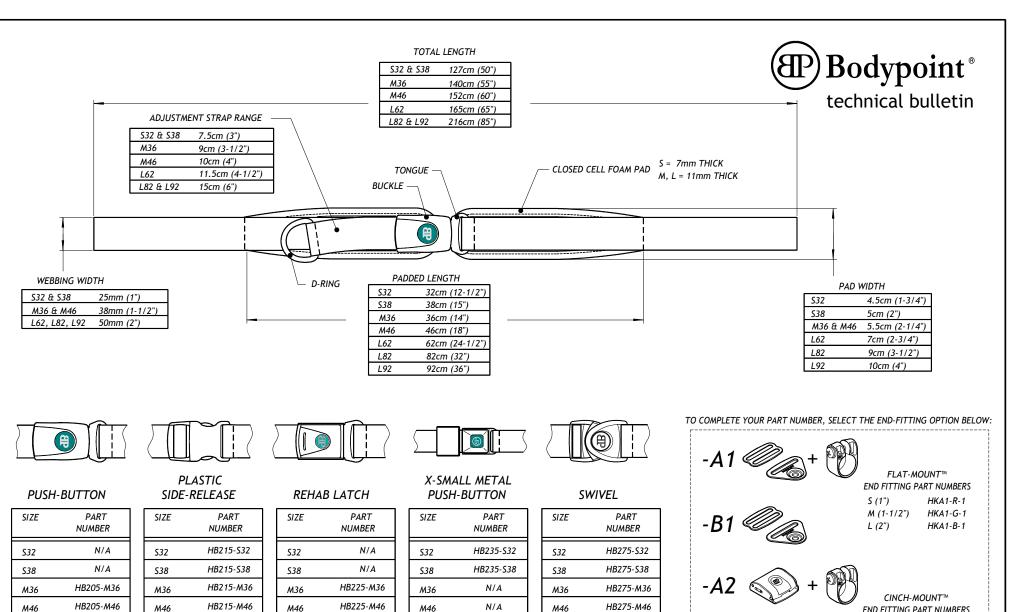
# PORTFOLIO



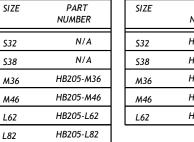


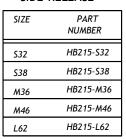
# CEINTURES

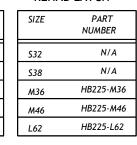


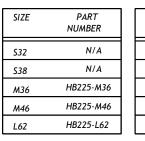


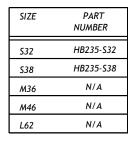
SIZE	PART NUMBER
S32	N/A
\$38	N/A
М36	HB205-M36
M46	HB205-M46
L62	HB205-L62
L82	HB205-L82
L92	HB205-L92



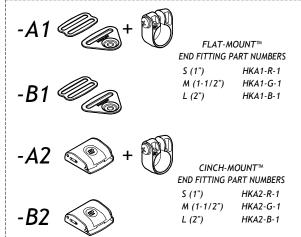








SIZE	PART
	NUMBER
S32	HB275-S32
S38	HB275-\$38
M36	HB275-M36
M46	HB275-M46
L62	N/A
	S32 S38 M36 M46



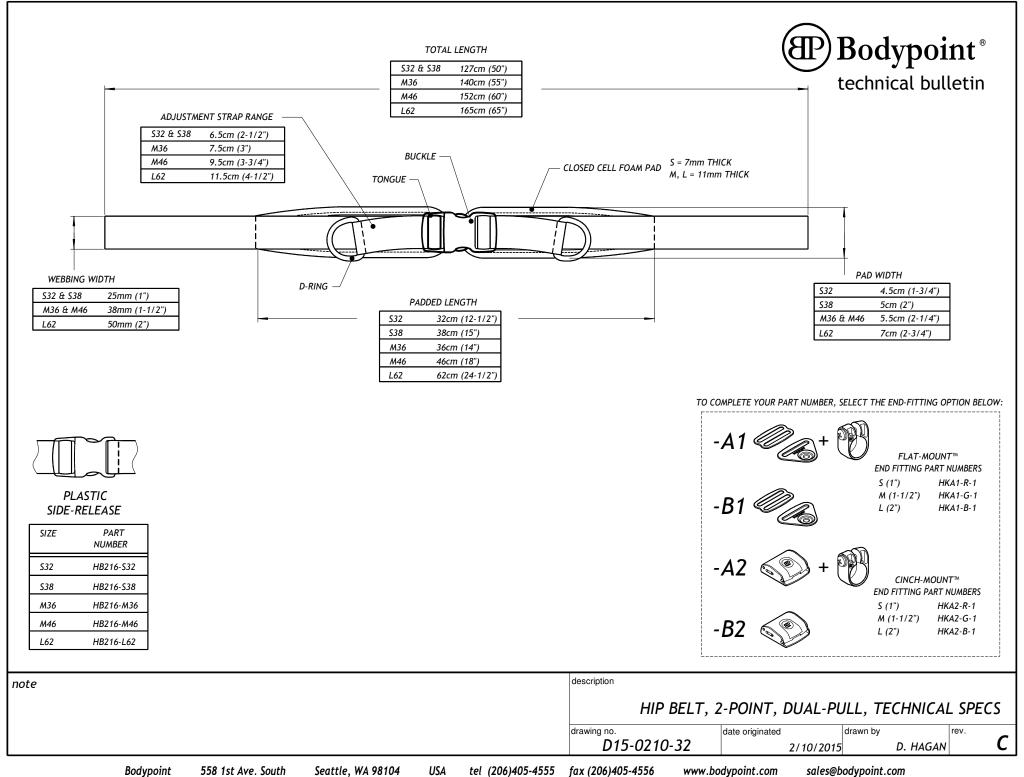
Sub-ASIS COMPATIBLE BELT	
S38	N/A
M46	LB205-M46
L62	LB205-L62

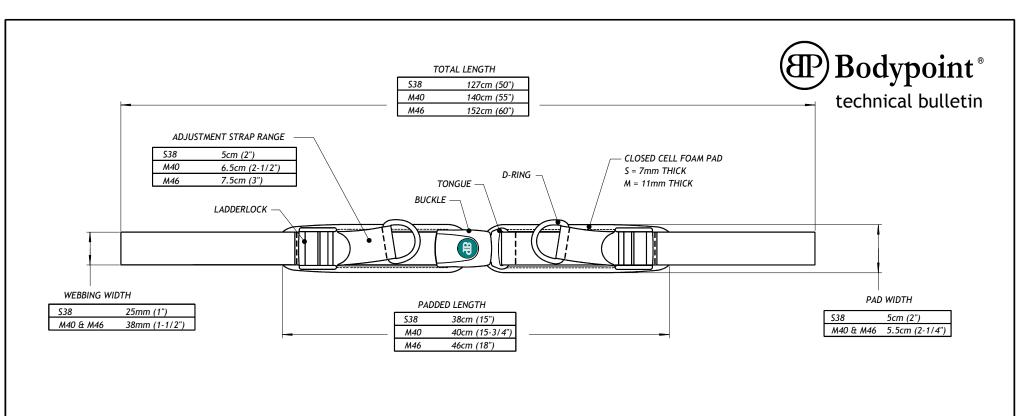
Sub-ASIS COMPATIBLE BELT		
S38	N/A	
M46	LB225-M46	
L62	LB225-L62	

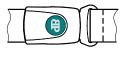
LT	Sub-ASIS	COMPATIBLE BELT
	S38	LB235-S38
6	M46	N/A
	L62	N/A

	HIP BELT, 2-P	OINT, CENTE	ER-PULL, T	ECHNICAL	SPECS
	HIP BELT, 2-P	OINT, CENTE	R-PULL, T	ECHNICAL	SPECS
	LUD BELT 2 D	OINT CENTE	ד וווח ח	TCUNIC AL	CDECC
description					

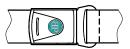
THE BEET, 2 TORTY, CENTER TOLE, TECHNICAL SI ECS			
drawing no.	date originated	drawn by	rev.
D15-0210-30	2/10/2015	D. HAGAN	D

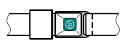












### **PUSH-BUTTON**

SIZE	PART NUMBER
\$38	N/A
M40	HB209-M40
M46	HB209-M46

M40	HB209-M40
M46	HB209-M46

Sub-ASIS COMPATIBLE BELT M46 LB209-M46

note

#### **PLASTIC** SIDE-RELEASE

SIZE	PART NUMBER
\$38	HB219-S38
M40	HB219-M40
M46	HB219-M46

M46 LB229-M46

### REHAB LATCH

SIZE	PART NUMBER
\$38	N/A
M40	HB229-M40
M46	HB229-M46

#### X-SMALL METAL **PUSH-BUTTON**

SIZE	PART NUMBER
S38	HB239-S38
M40	N/A
M46	N/A

Sub-ASIS COMPATIBLE BELT

#### TO COMPLETE YOUR PART NUMBER, SELECT THE END-FITTING OPTION BELOW:



**END FITTING PART NUMBERS** S (1") HKA1-R-1 HKA1-G-1

FLAT-MOUNT™

M (1-1/2") L (2") HKA1-B-1





END FITTING PART NUMBERS S (1") HKA2-R-1 M (1-1/2") HKA2-G-1

CINCH-MOUNT™

L (2")

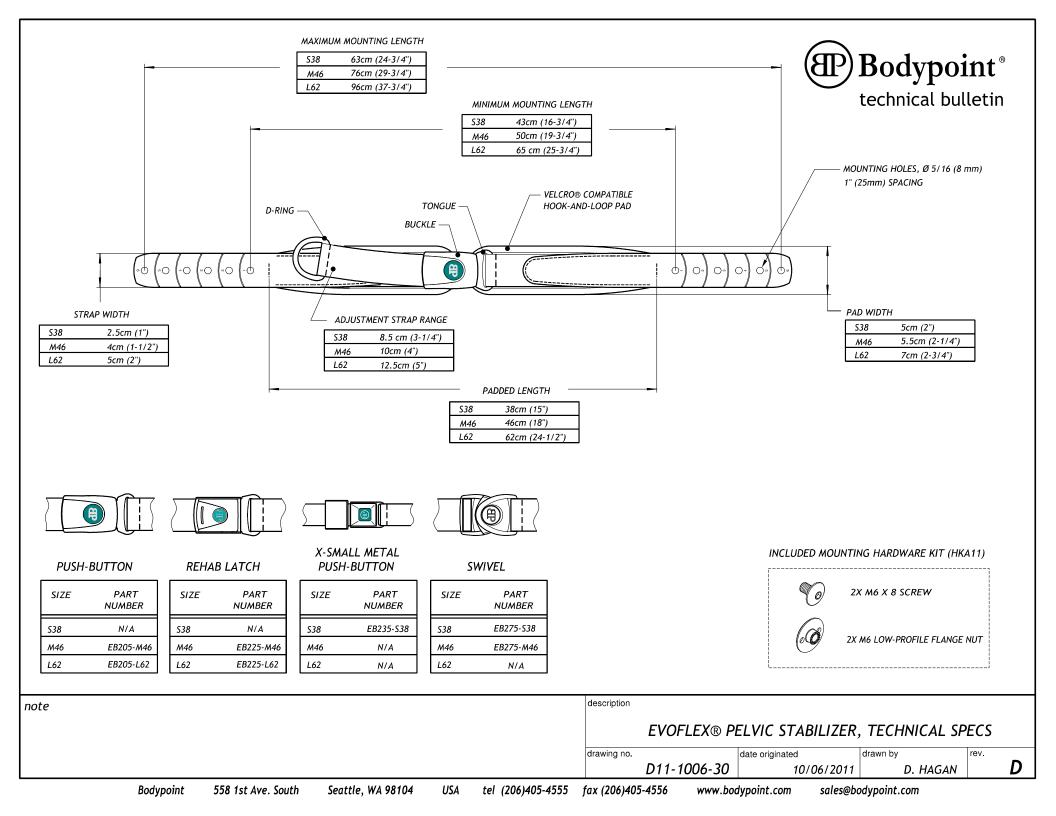
HKA2-B-1

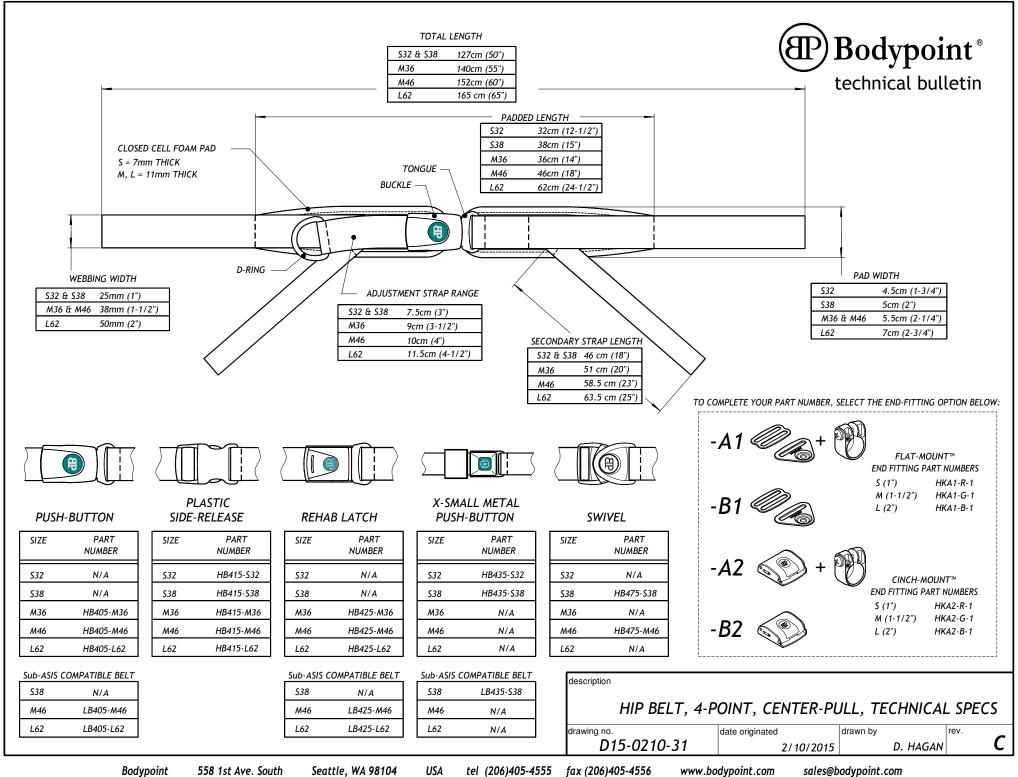
description

HIP BELT, 2-POINT, REAR-PULL, TECHNICAL SPECS

drawing no. D16-1116-31 date originated 11/16/2016 drawn by D. HAGAN

Bodypoint







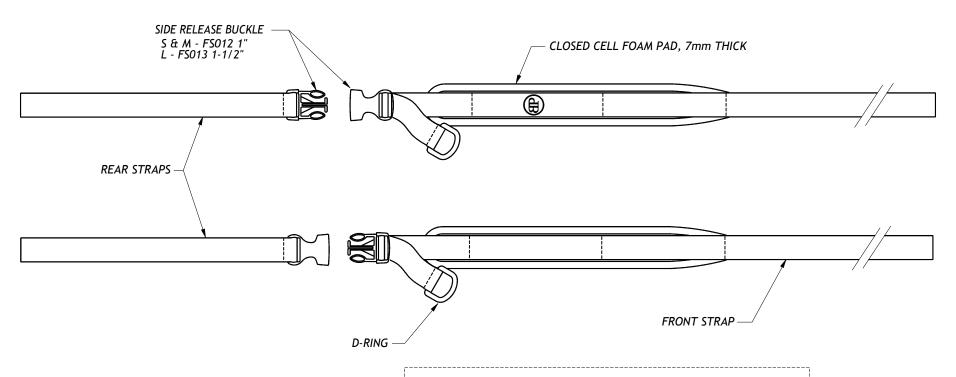
# HARNAIS

# DE JAMBES

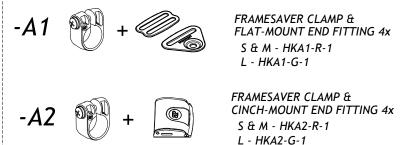




technical bulletin



SIZE	PART NUMBERS		
	FLAT MOUNT	CINCH MOUNT	
SMALL	LH600S-A1	LH600S-A2	
MEDIUM	LH600M-A1	LH600M-A2	
LARGE	LH600L-A1	LH600L-A2	



SHEET 1 of 2

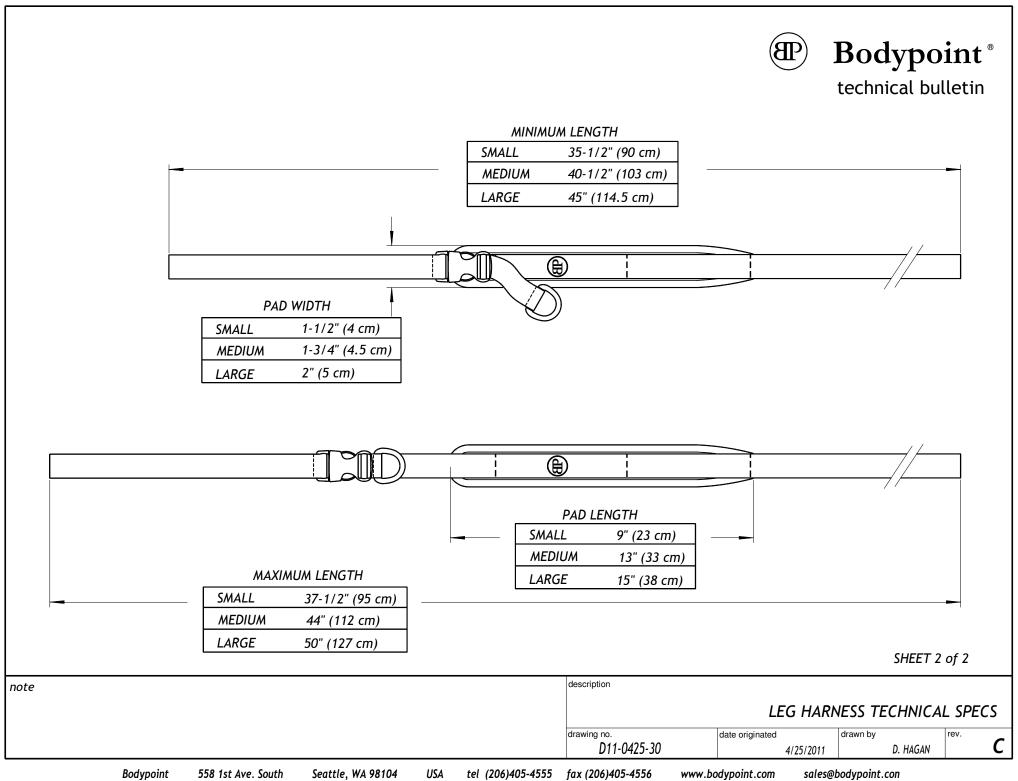
note

description

### LEG HARNESS TECHNICAL SPECS

drawing no. date originated drawn by D11-0425-30 4/25/2011 D. HAGAN

USA





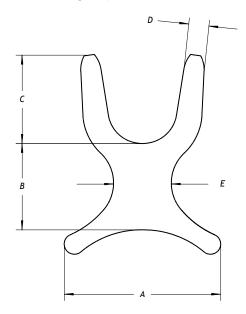
# HARNAIS

# STAYFLEX





#### STANDARD



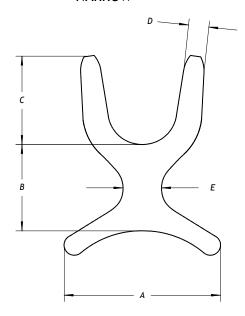
#### WITH ZIPPER

	Α	В	С	D .	E
SMALL	9" (23 cm)	5-1/2" (14 cm)	6-1/2" (16.5 cm)	1-3/4" (4.5 cm)	4-3/4" (12 cm)
MEDIUM	12" (30.5 cm)	7" (18 cm)	8" (20.5 cm)	1-3/4" (4.5 cm)	5" (13 cm)
LARGE	15" (38 cm)	8-1/2" (21.5 cm)	9" (23 cm)	2-1/4" (5.5 cm)	5-1/4" (13.5 cm)
X-LARGE	18" (46 cm)	10" (25.5 cm)	10-1/2" (26.5 cm)	2-1/4" (5.5 cm)	6-1/2" (16.5 cm)

#### WITHOUT ZIPPER

	Α	В	С	D	E
X-SMALL	8-1/4" (21 cm)	5" (13 cm)	5-1/4" (13.5 cm)	1-1/2" (4 cm)	3-3/4" (9.5 cm)
SMALL	8-1/4" (21 cm)	5-3/4" (14.5 cm)	6-1/2" (16.5 cm)	1-3/4" (4.5 cm)	4" (10 cm)
MEDIUM	11-1/4" (28.5 cm)	7-1/4" (18.5 cm)	8" (20.5 cm)	1-3/4" (4.5 cm)	4-1/4" (11 cm)
LARGE	14-1/4" (36 cm)	8-3/4" (22 cm)	9" (23 cm)	2-1/4" (5.5 cm)	4-1/2" (11.5 cm)
X-LARGE	17" (43 cm)	10-1/4" (26 cm)	10-1/2" (26.5 cm)	2-1/4" (5.5 cm)	5-1/2" (14 cm)

#### NARROW



#### WITH ZIPPER

	Α .	В	С	D	E
MEDIUM	12" (30.5 cm)	7" (18 cm)	8" (20.5 cm)	1-3/4" (4.5 cm)	3-1/2" (9 cm)
LARGE	15" (38 cm)	8-1/2" (21.5 cm)	9" (23 cm)	2-1/4" (5.5 cm)	3-1/2" (9 cm)
X-LARGE	18" (46 cm)	10" (25.5 cm)	10-1/2" (26.5 cm)	2-1/4" (5.5 cm)	3-3/4" (9.5 cm)

#### WITHOUT ZIPPER

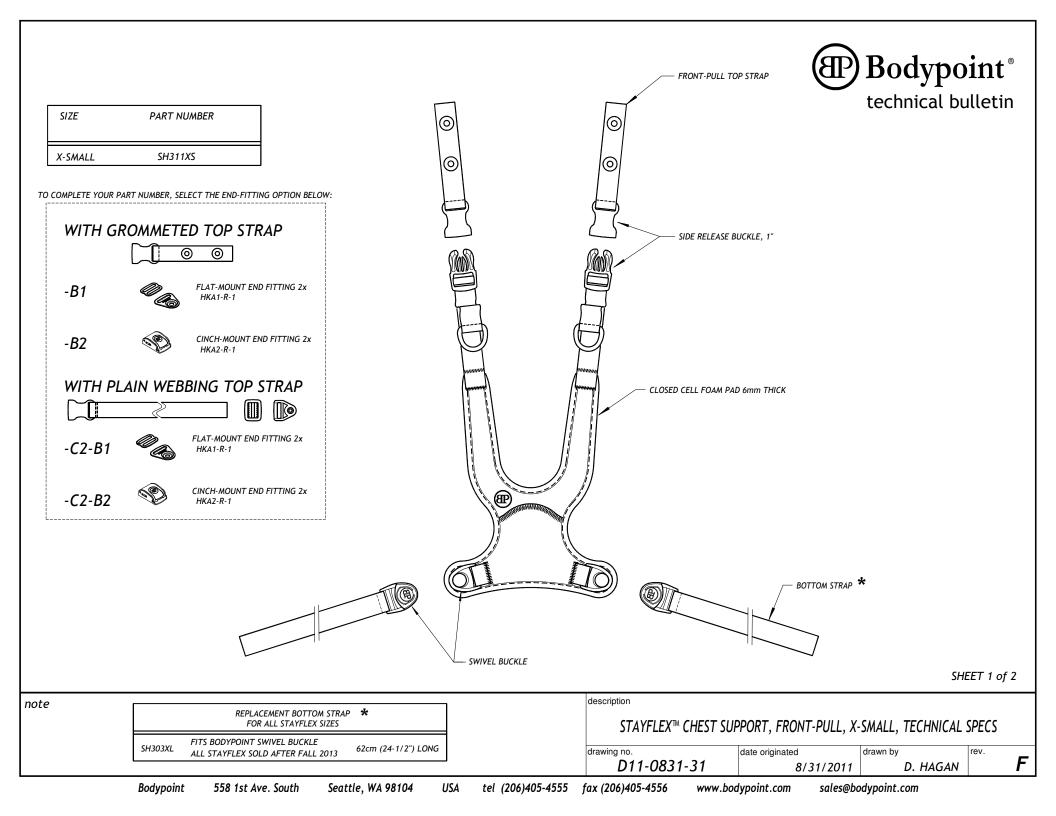
description

	Α .	В	С	D	E
MEDIUM	11-1/4" (28.5 cm)	7-1/4" (18.5 cm)	8" (20.5 cm)	1-3/4" (4.5 cm)	2-3/4" (7 cm)
LARGE	14-1/4" (36 cm)	8-3/4" (22 cm)	9" (23 cm)	2-1/4" (5.5 cm)	2-3/4" (7 cm)
X-LARGE	17" (43 cm)	10-1/4" (26 cm)	10-1/2" (26.5 cm)	2-1/4" (5.5 cm)	3" (7.5 cm)

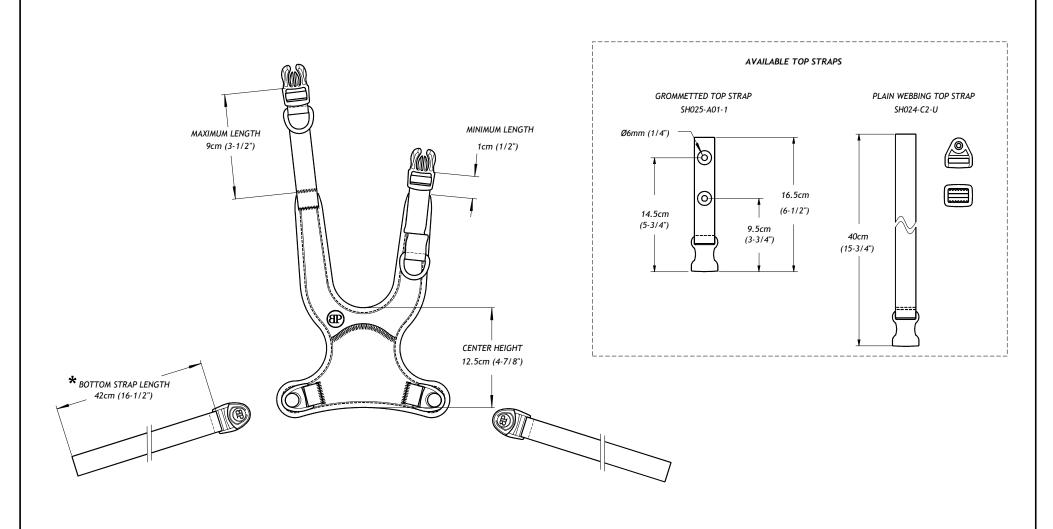
note

STAYFLEX SEWN DIMENSIONS

drawing no.	date originated	drawn by	rev.
D09-0729-30	7/29/2009	D. HAGAN	В







SHEET 2 of 2

odescription

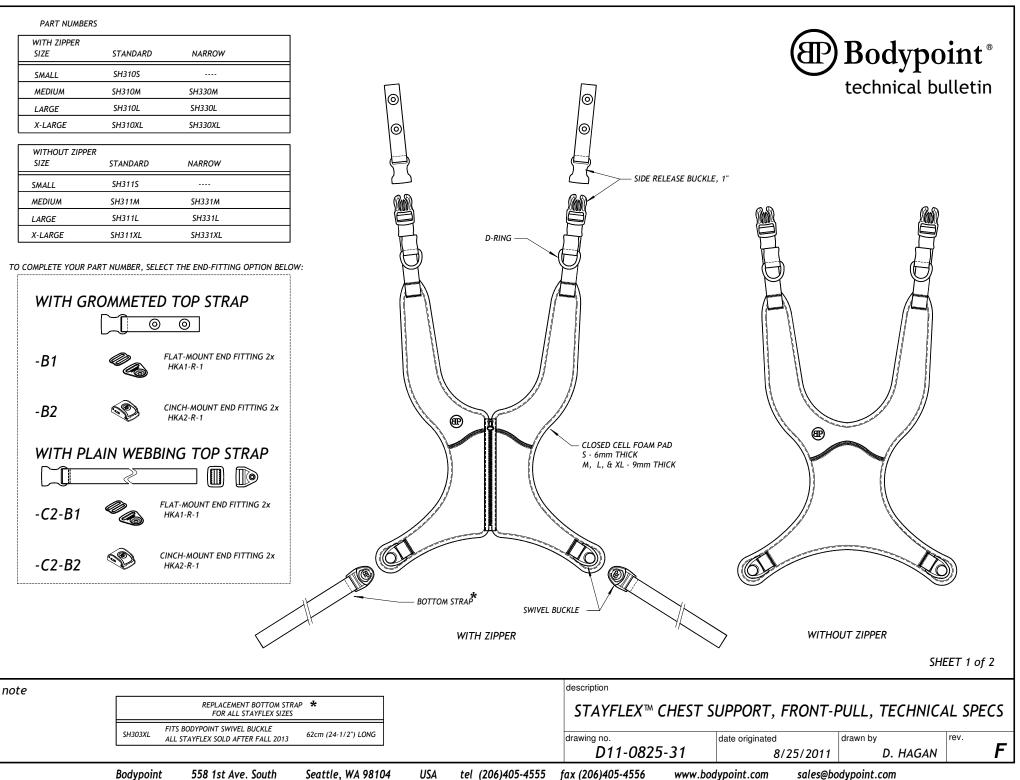
STAYFLEX™ CHEST SUPPORT, FRONT-PULL, X-SMALL, TECHNICAL SPECS

drawing no.

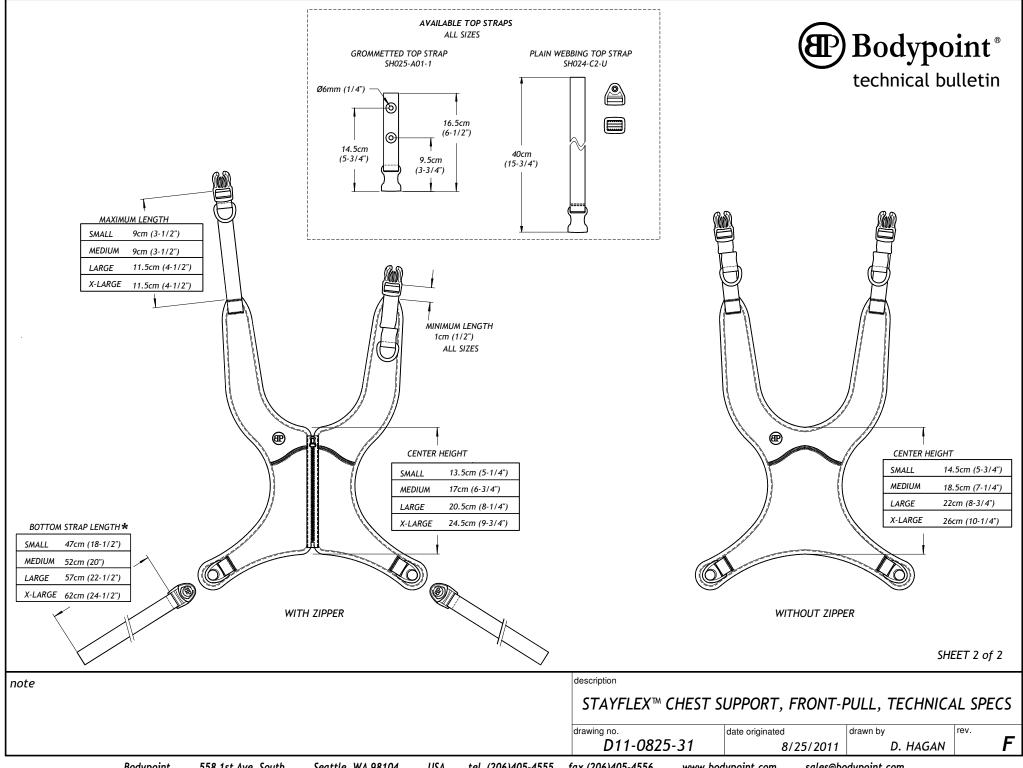
D11-0831-31

| date originated | drawn by | D. HAGAN | Feb. | Feb

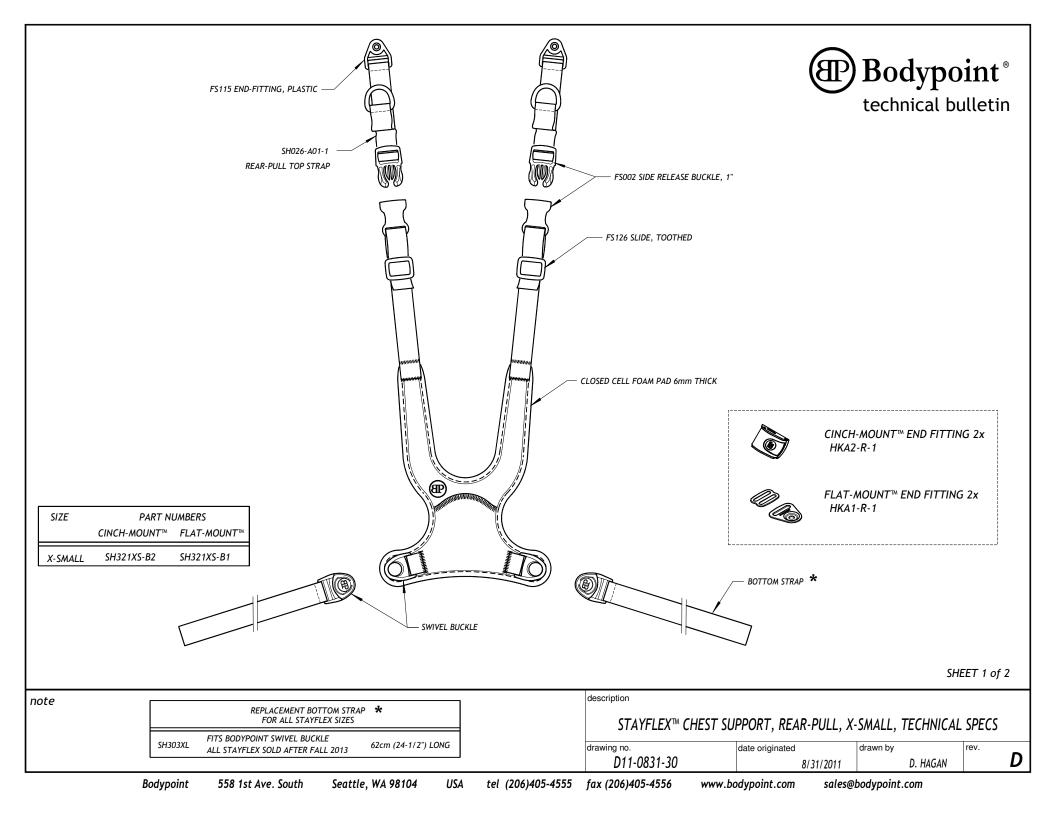
Bodypoint 558 1st Ave. South Seattle, WA 98104 USA tel (206)405-4555 fax (206)405-4556 www.bodypoint.com sales@bodypoint.com



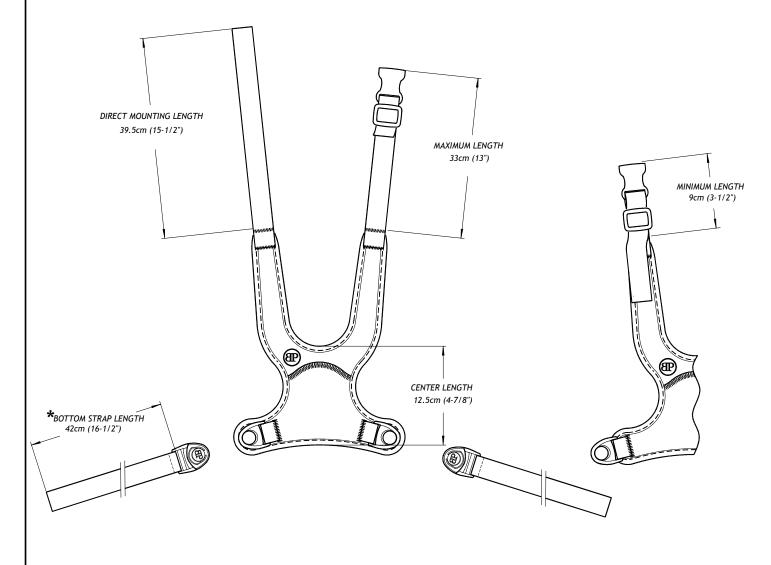
USA 558 1st Ave. South Seattle, WA 98104 tel (206)405-4555 fax (206)405-4556

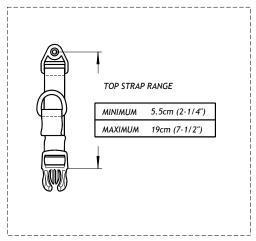


Bodypoint 558 1st Ave. South Seattle, WA 98104 USA tel (206)405-4555 fax (206)405-4556 www.bodypoint.com sales@bodypoint.com









SHEET 2 of 2

note

description

STAYFLEX™ CHEST SUPPORT, REAR-PULL, X-SMALL, TECHNICAL SPECS

drawing no. drawn by date originated D11-0831-30 8/31/2011 D. HAGAN

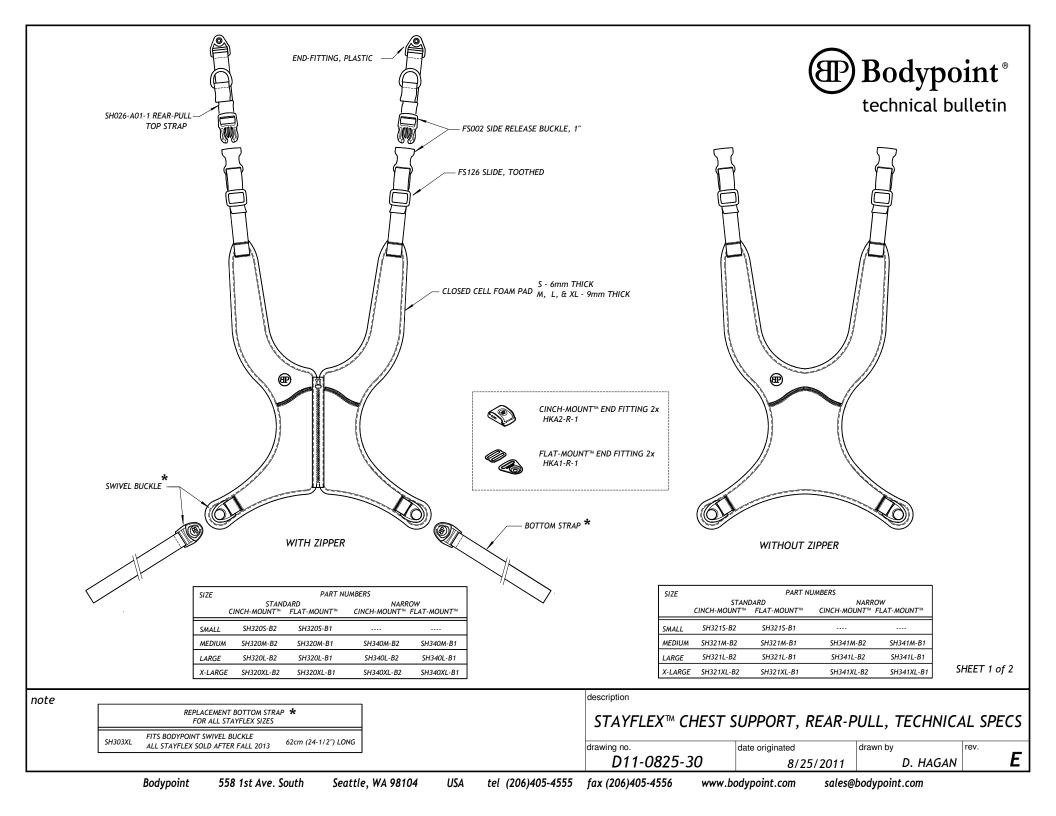
Bodypoint

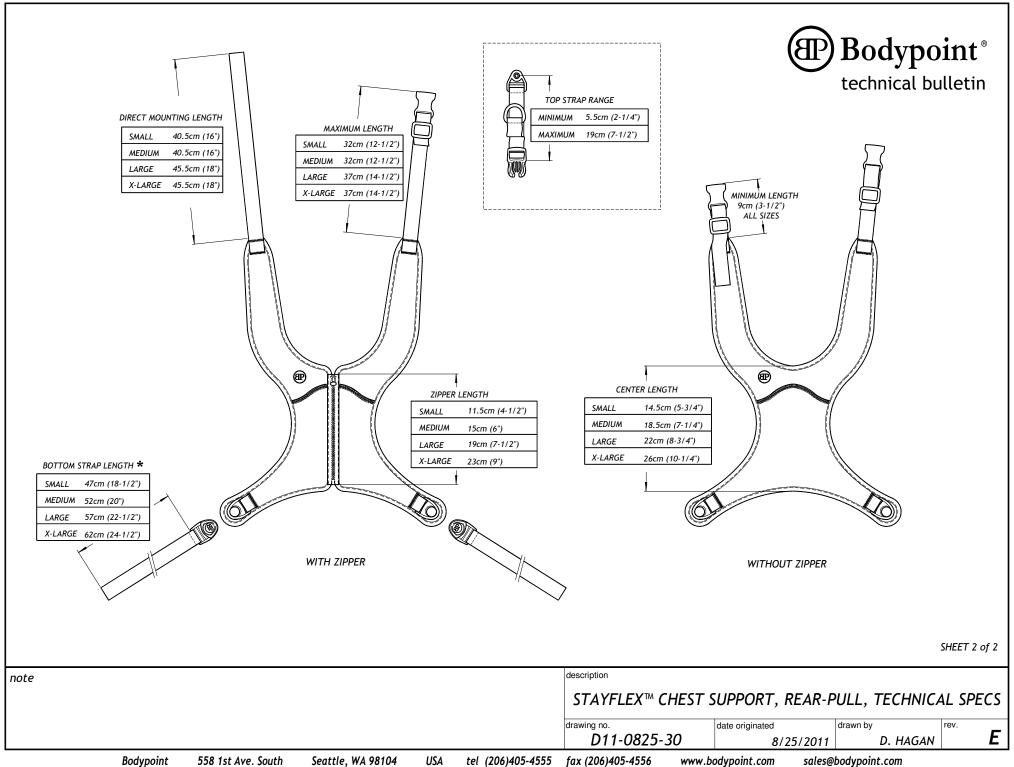
USA

fax (206)405-4556

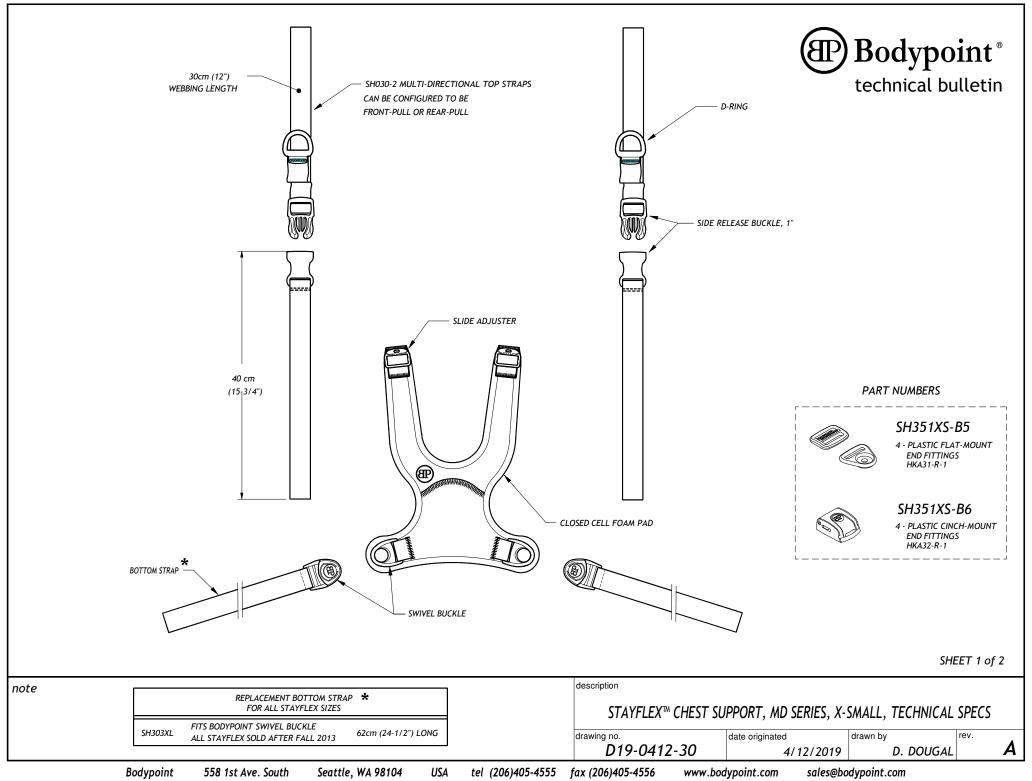
www.bodypoint.com

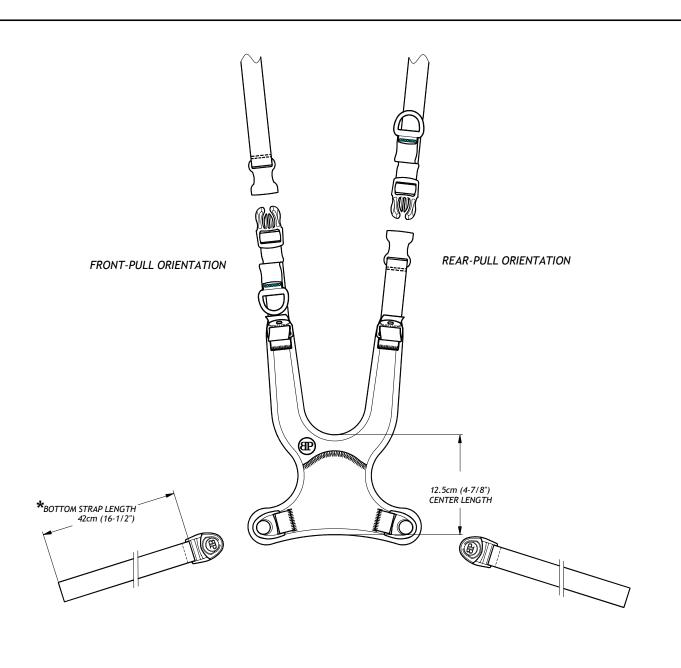
sales@bodypoint.com



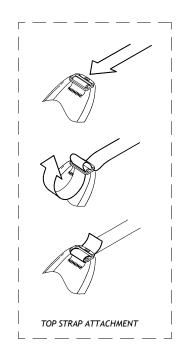


558 1st Ave. South Seattle, WA 98104 USA tel (206)405-4555 fax (206)405-4556 www.bodypoint.com









SHEET 2 of 2

description note STAYFLEX™ CHEST SUPPORT, MD SERIES, X-SMALL, TECHNICAL SPECS drawing no. date originated drawn by D19-0412-30 4/12/2019 D. DOUGAL

> Bodypoint 558 1st Ave. South

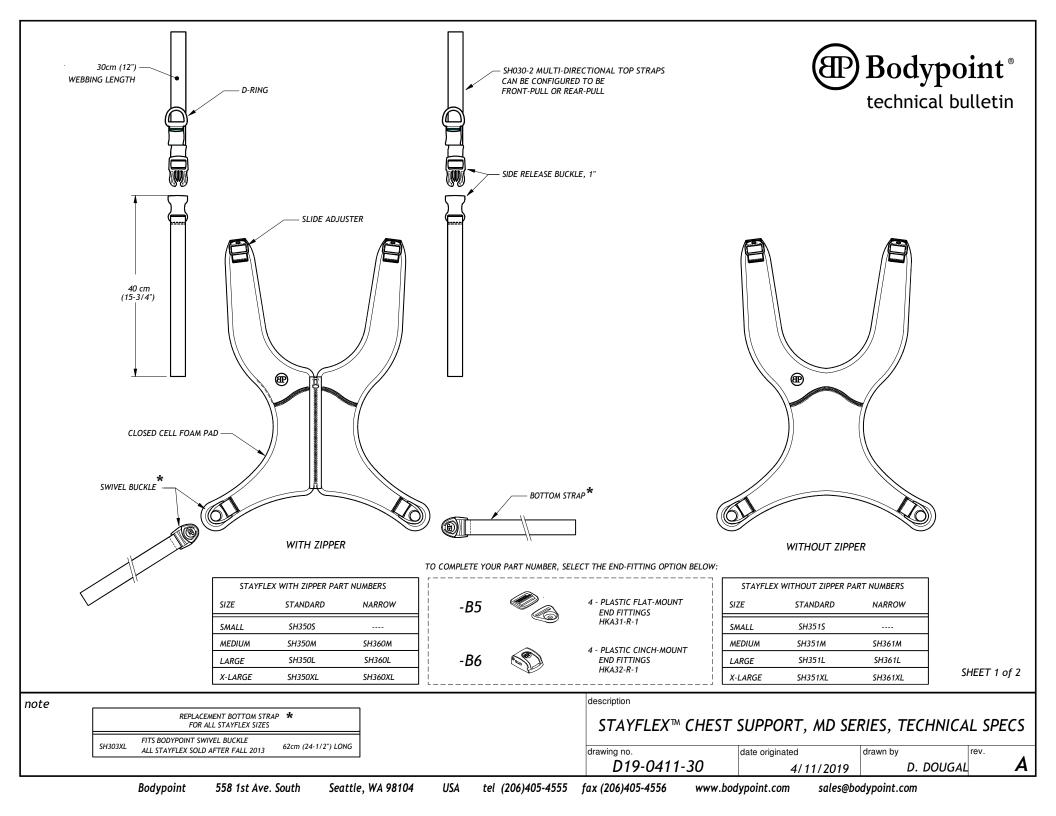
Seattle, WA 98104

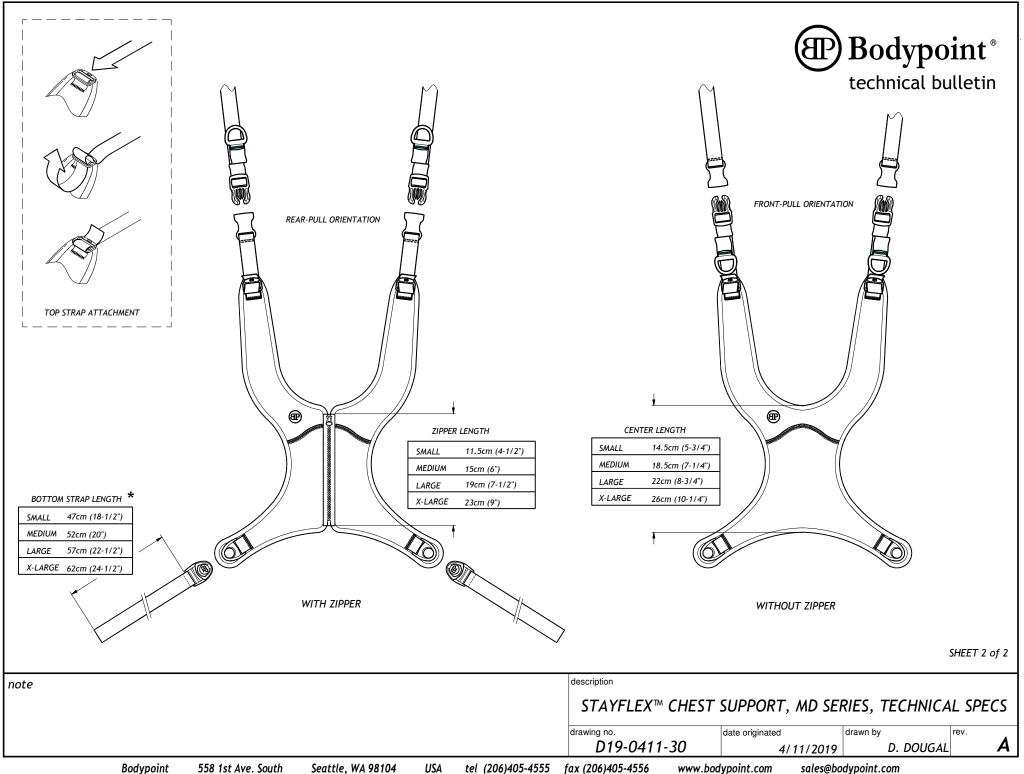
tel (206)405-4555 fax (206)405-4556

USA

www.bodypoint.com

sales@bodypoint.com





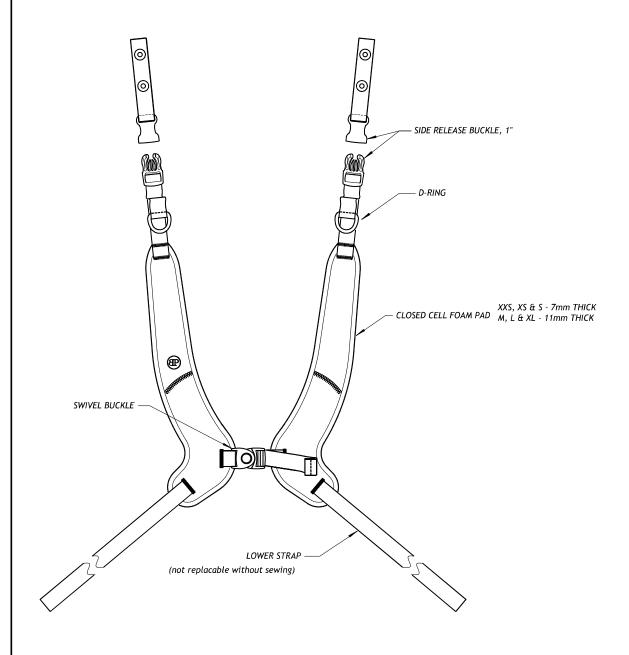
558 1st Ave. South Seattle, WA 98104 USA tel (206)405-4555 fax (206)405-4556 www.bodypoint.com sales@bodypoint.com



## HARNAIS

# PIVOTFIT



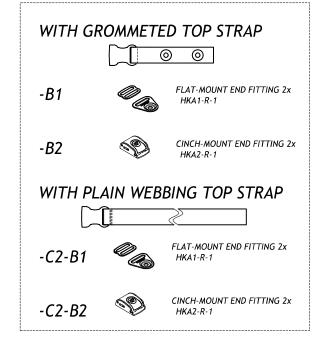




### technical bulletin

	PART NUMBERS	
SIZE	STANDARD	DYNAMIC
XX-SMALL	SH250XXS	SH270XXS
X-SMALL	SH250XS	SH270XS
SMALL	SH250S	SH270S
MEDIUM	SH250M	SH270M
LARGE	SH250L	SH270L
X-LARGE	SH250XL	SH270XL

TO COMPLETE YOUR PART NUMBER, SELECT THE END-FITTING OPTION BELOW:



SHEET 1 of 2

note

PIVOTFIT HARNESS, FRONT-PULL, TECHNICAL SPECS

drawing no.

D13-0417-30 | date originated | drawn by | rev. | C

Bodypoint 558 1st Ave. South

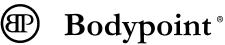
Seattle, WA 98104

USA

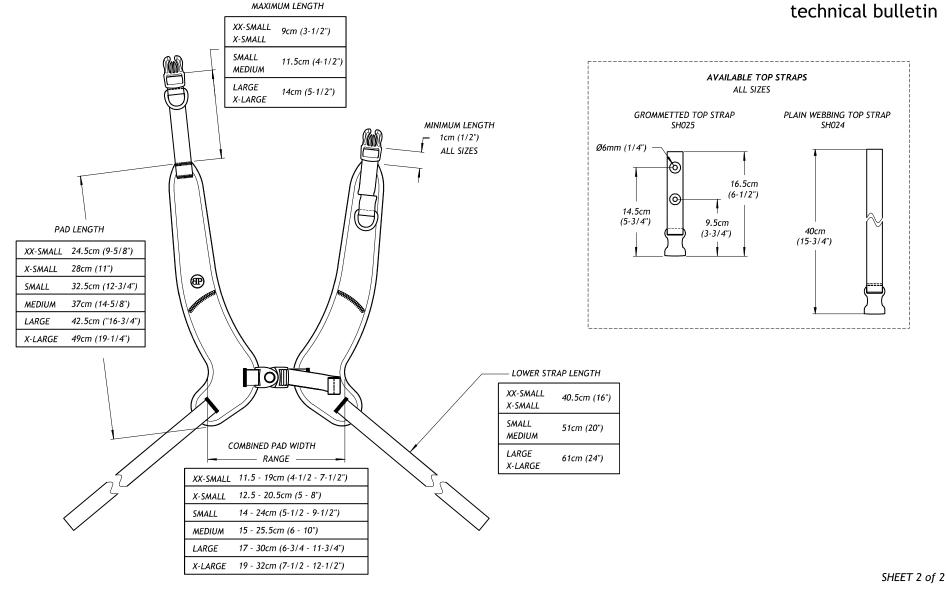
tel (206)405-4555 fax (206)405-4556

www.bodypoint.com

sales@bodypoint.com



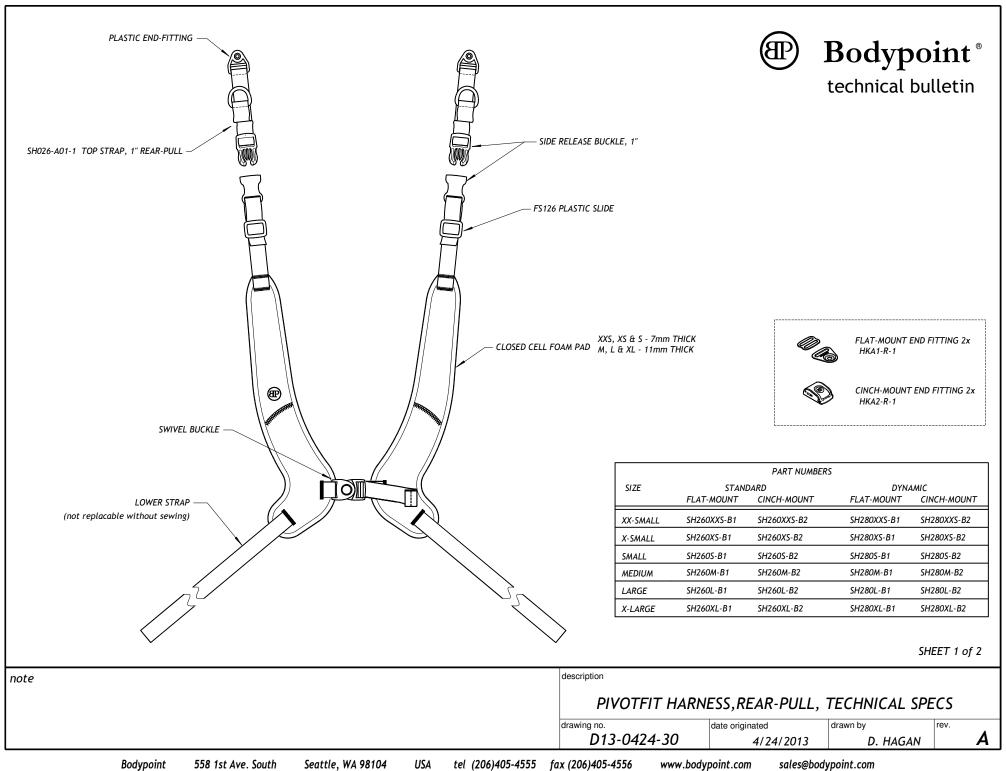
### technical bulletin

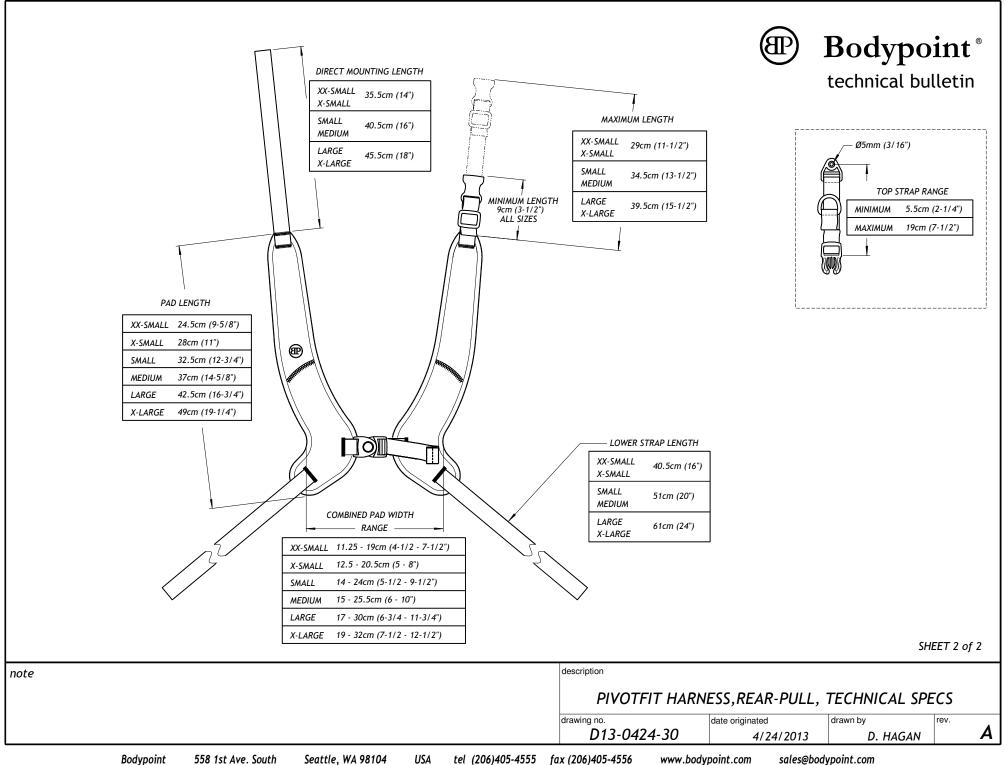


description note PIVOTFIT HARNESS, FRONT-PULL, TECHNICAL SPECS

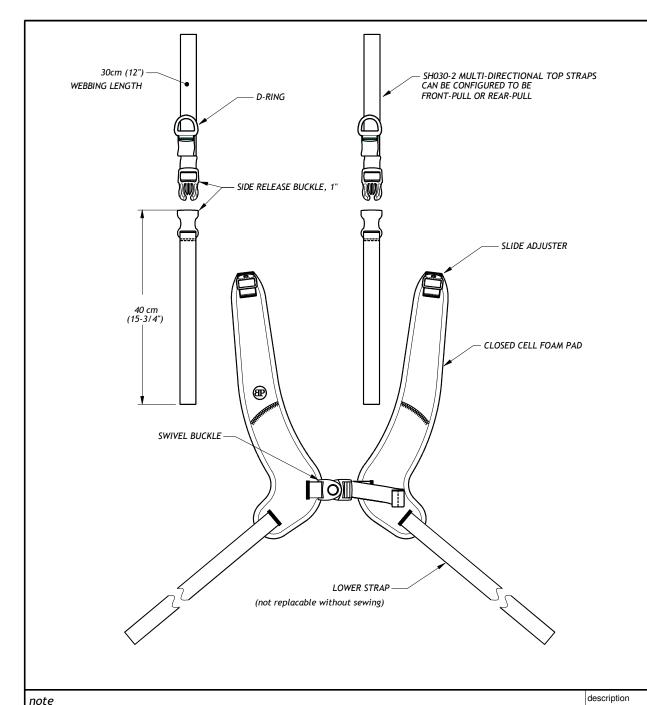
tel (206)405-4555

drawing no. drawn by date originated D13-0417-30 4/17/2013 D. HAGAN





Seattle, WA 98104 www.bodypoint.com





PART NUMBERS			
SIZE	STANDARD	DYNAMIC	
XX-SMALL	SH290XXS	SH295XXS	
X-SMALL	SH290XS	SH295XS	
SMALL	SH290S	SH295S	
MEDIUM	SH290M	SH295M	
LARGE	SH290L	SH295L	
X-LARGE	SH290XL	SH295XL	

TO COMPLETE YOUR PART NUMBER, SELECT THE END-FITTING OPTION BELOW:

-B5

4 - PLASTIC FLAT-MOUNT **END FITTINGS** HKA31-R-1

4 - PLASTIC CINCH-MOUNT **END FITTINGS** HKA32-R-1

SHEET 1 of 2

description

PIVOTFIT HARNESS, MD SERIES, TECHNICAL SPECS

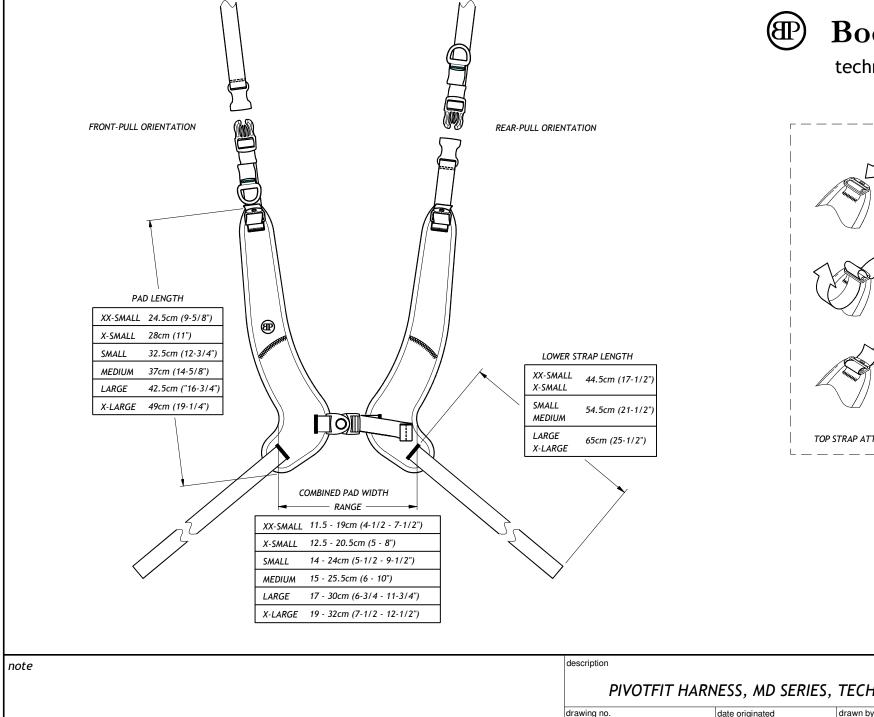
D19-0410-30

date originated 4/10/2019

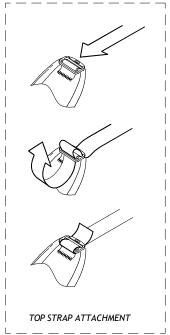
D. DOUGAL

tel (206)405-4555

drawn by



technical bulletin



SHEET 2 of 2

PIVOTFIT HARNESS, MD SERIES, TECHNICAL SPECS

date originated

D19-0410-30 D. DOUGAL 4/10/2019

Bodypoint 558 1st Ave. South Seattle, WA 98104

USA

tel (206)405-4555

fax (206)405-4556

www.bodypoint.com

sales@bodypoint.com



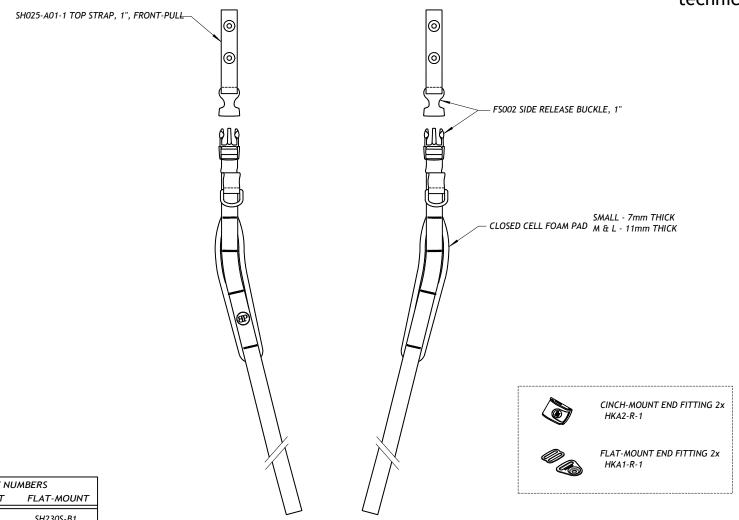
## HARNAIS

# TRIMELINE





technical bulletin



SIZE	PART NUMBERS		
	CINCH-MOUNT	FLAT-MOUNT	
SMALL	SH230S-B2	SH230S-B1	
MEDIUM	SH230M-B2	SH230M-B1	
LARGE	SH230L-B2	SH230L-B1	

SHEET 1 OF 3

TRIMLINE SHOULDER HARNESS, FRONT-PULL, TECHNICAL SPECS

drawing no.

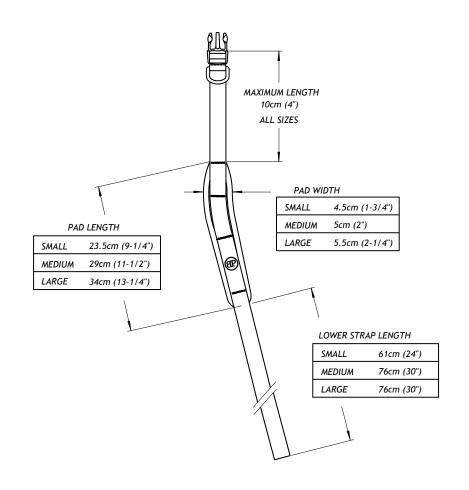
D11-0824-31

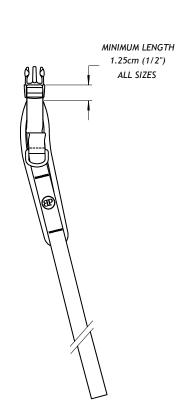
| date originated | drawn by | rev. | B

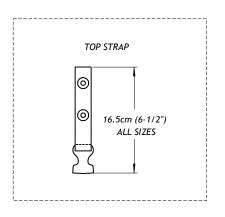
Bodypoint 558 1st Ave. South Seattle, WA 98104 USA tel (206)405-4555 fax (206)405-4556 www.bodypoint.com sales@bodypoint.com



### technical bulletin







SHEET 2 OF 3

note

description

TRIMLINE SHOULDER HARNESS, FRONT-PULL, TECHNICAL SPECS

drawing no. **D11-0824-31**  date originated 8/24/2011

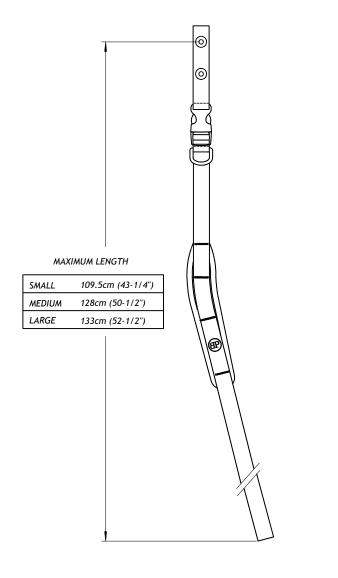
drawn by

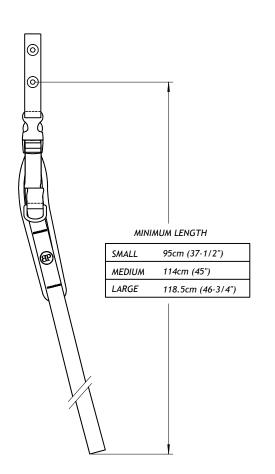
D. HAGAN

В



technical bulletin





SHEET 3 OF 3

note

description

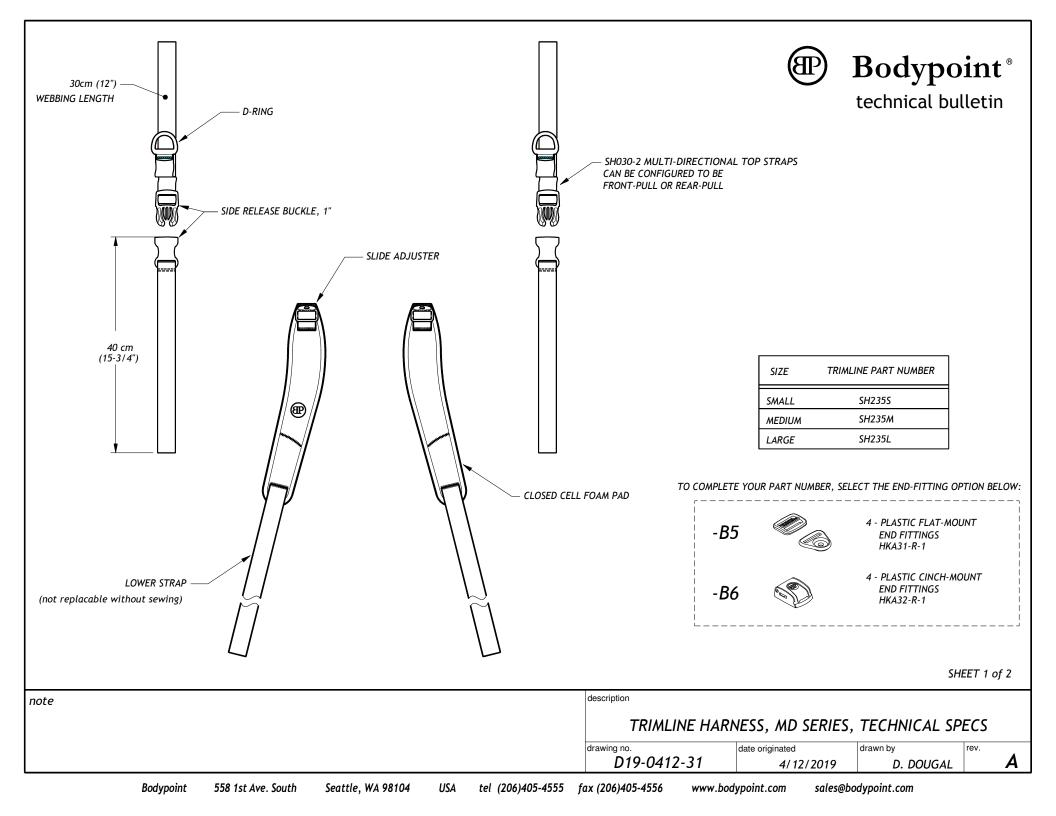
TRIMLINE SHOULDER HARNESS, FRONT-PULL, TECHNICAL SPECS

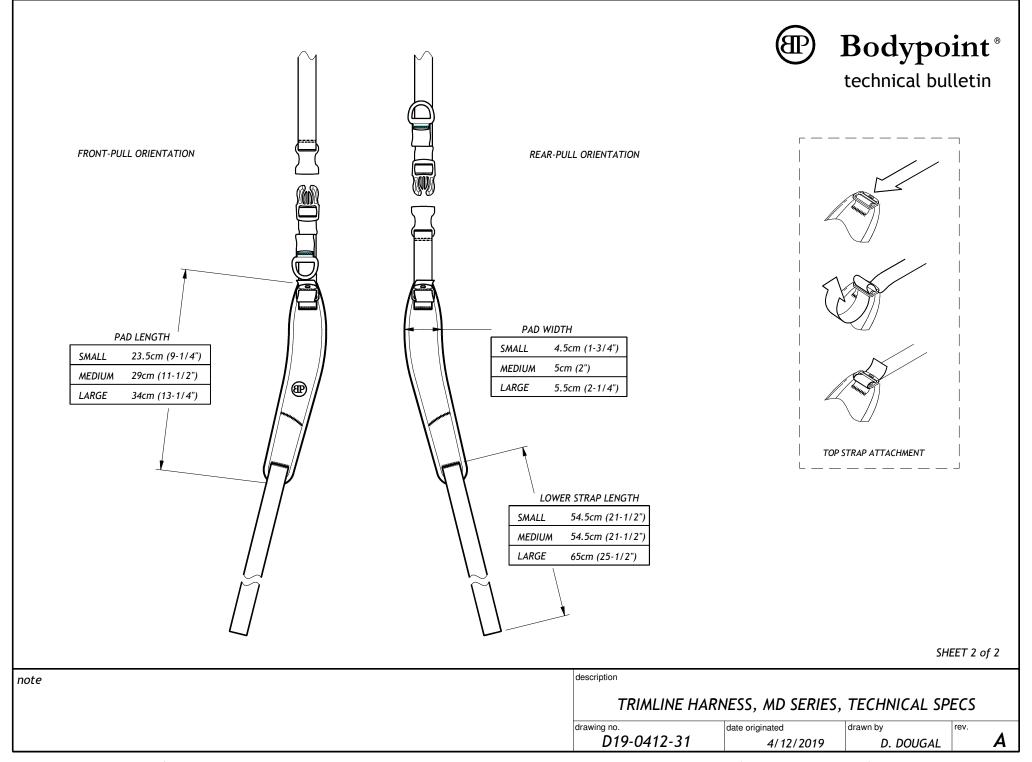
drawing no.

D11-0824-31 | date originated | drawn by | D. HAGAN | Prev. | B

sales@bodypoint.com

Bodypoint 558 1st Ave. South Seattle, WA 98104 USA tel (206)405-4555 fax (206)405-4556 www.bodypoint.com





Bodypoint 558 1st Ave. South Seattle, WA 98104 USA tel (206)405-4555 fax (206)405-4556 www.bodypoint.com sales@bodypoint.com



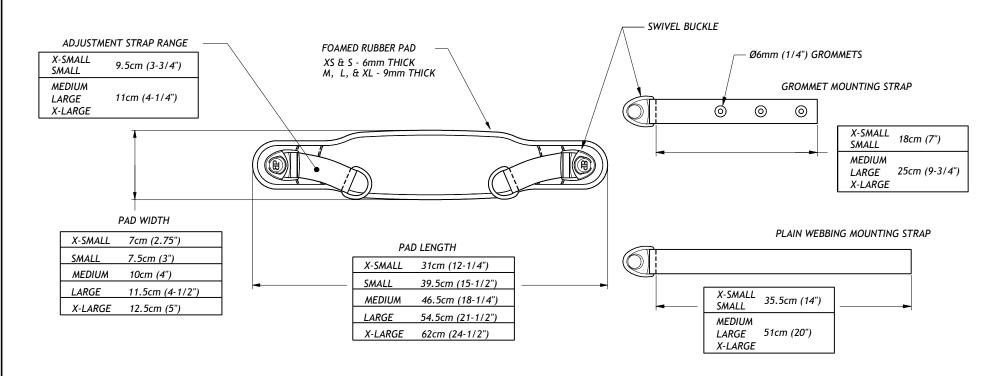
# MONOFLEX



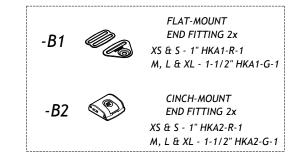
#### MONOFLEX, UNDERARM RELEASE, 1-PIECE



sales@bodypoint.com



SIZE	W/ FLAT-MOUNT	W/ CINCH-MOUNT	W/ GROMMET STRAP
X-SMALL	SH120XS-B1	SH120XS-B2	SH120XS-B3
SMALL	SH120S-B1	SH120S-B2	SH120S-B3
MEDIUM	SH120M-B1	SH120M-B2	SH120M-B3
LARGE	SH120L-B1	SH120L-B2	SH120L-B3
X-LARGE	SH120XL-B1	SH120XL-B2	SH120XL-B3



mote

MONOFLEX CHEST SUPPORTS, 1-PIECE & 2-PIECE

drawing no.

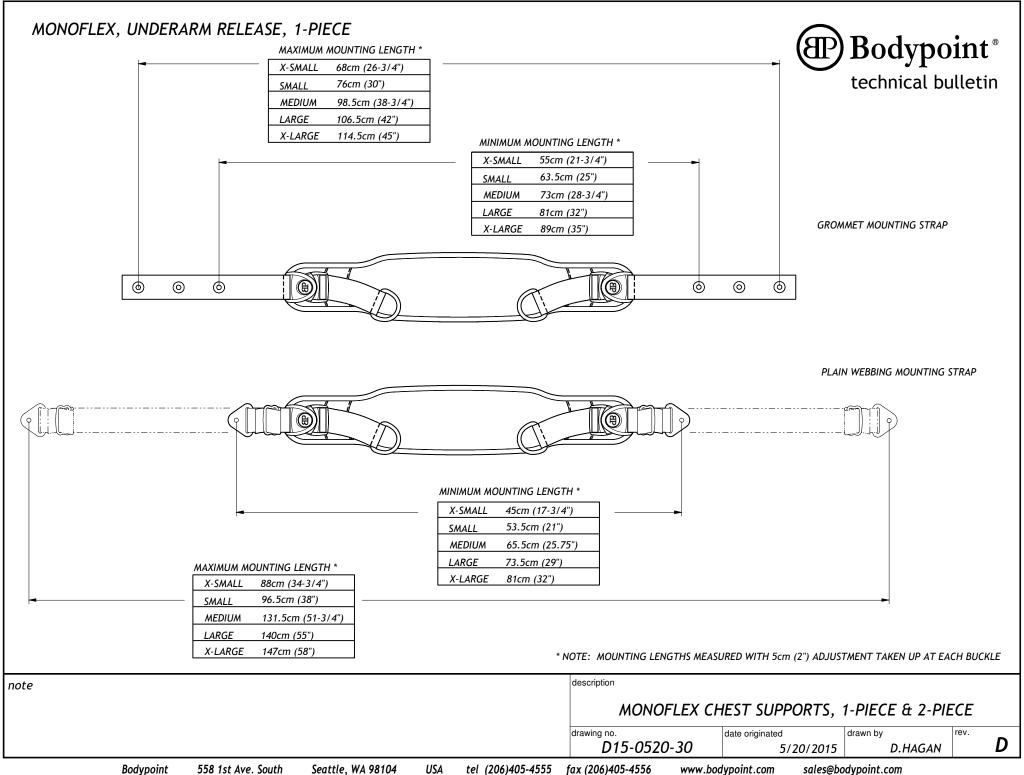
D15-0520-30

date originated drawn by rev.

D 5/20/2015

D .HAGAN

D



#### MONOFLEX, CENTER RELEASE, 2-PIECE EP) Bodypoint® technical bulletin MAXIMUM MOUNTING LENGTH\* X-SMALL 68.5cm (27") SMALL 76cm (30") **MEDIUM** 101.5cm (40") LARGE 109cm (43") X-LARGE 117cm (46") MINIMUM MOUNTING LENGTH\* X-SMALL 55cm (22") SMALL 63.5cm (25") **MEDIUM** 76cm (30") LARGE 84cm (33") 91.5cm (36") X-LARGE PADDED LENGTH ADJUSTMENT STRAP RANGE PAD WIDTH X-SMALL 31cm (12-1/4") X-SMALL 9.5cm (3-3/4") X-SMALL 5.5cm (2-1/4") SMALL SMALL 39.5cm (15-1/2") MEDIUM SMALL 6.5cm (2-1/2") **MEDIUM** 46.5cm (18-1/4") 11cm (4-1/4") LARGE **MEDIUM** 8cm (3-1/4") LARGE 54.5cm (21-1/2") X-LARGE LARGE 9cm (3-1/2") X-LARGE 62cm (24-1/2") 9.5cm (3-3/4") X-LARGE \* NOTE: MOUNTING LENGTHS MEASURED WITH 5cm (2") ADJUSTMENT TAKEN UP AT BUCKLE FLAT-MOUNT SIZE **END FITTING 2x** W/ FLAT-MOUNT W/ CINCH-MOUNT XS & S - 1" HKA1-R-1 SH122XS-B2 X-SMALL SH122XS-B1 M, L & XL - 1-1/2" HKA1-G-1 SH122S-B1 SH122S-B2 SMALL CINCH-MOUNT MEDIUM SH122M-B1 SH122M-B2 **END FITTING 2x** SH122L-B1 SH122L-B2 LARGE XS & S - 1" HKA2-R-1 SH122XL-B1 M, L & XL - 1-1/2" HKA2-G-1 X-LARGE SH122XL-B2 description note MONOFLEX CHEST SUPPORTS, 1-PIECE & 2-PIECE drawing no. drawn by date originated

Bodypoint 558 1st Ave. South Seattle, WA 98104 USA tel (206)405-4555 fax (206)405-4556 www.bodypoint.com sales@bodypoint.com

D15-0520-30

5/20/2015

D

D.HAGAN

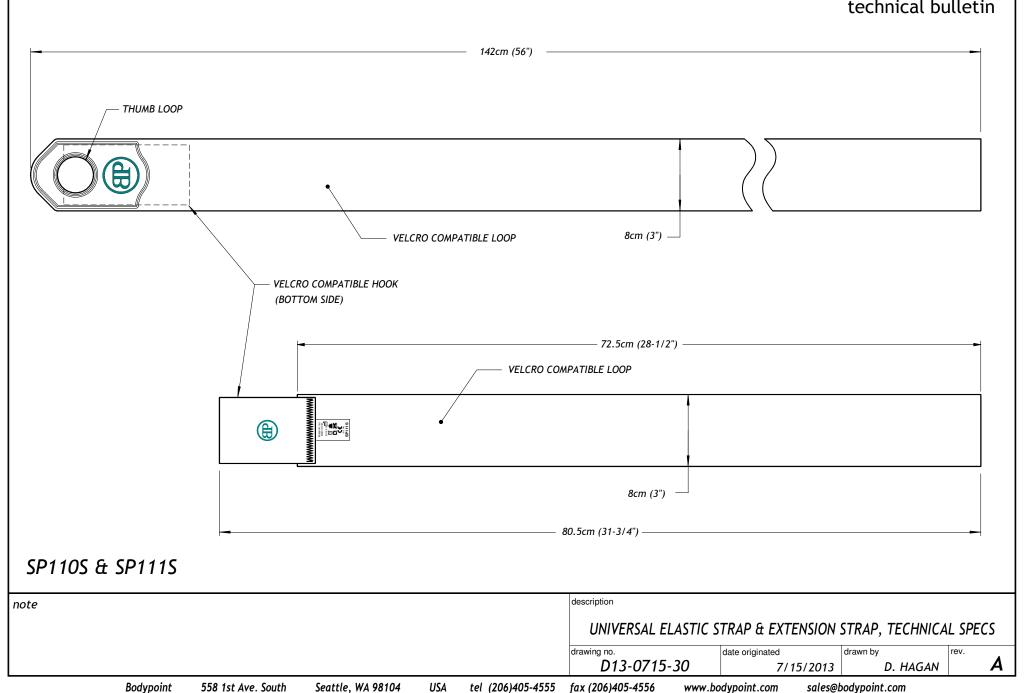


## CEINTURES

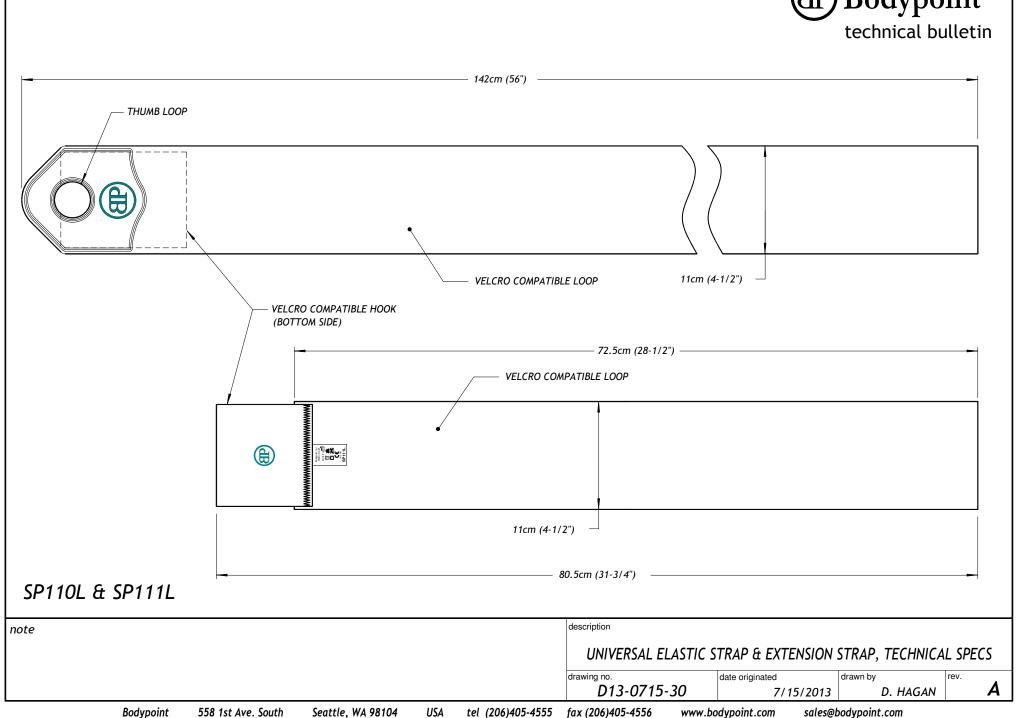
## UNIVERSELLES









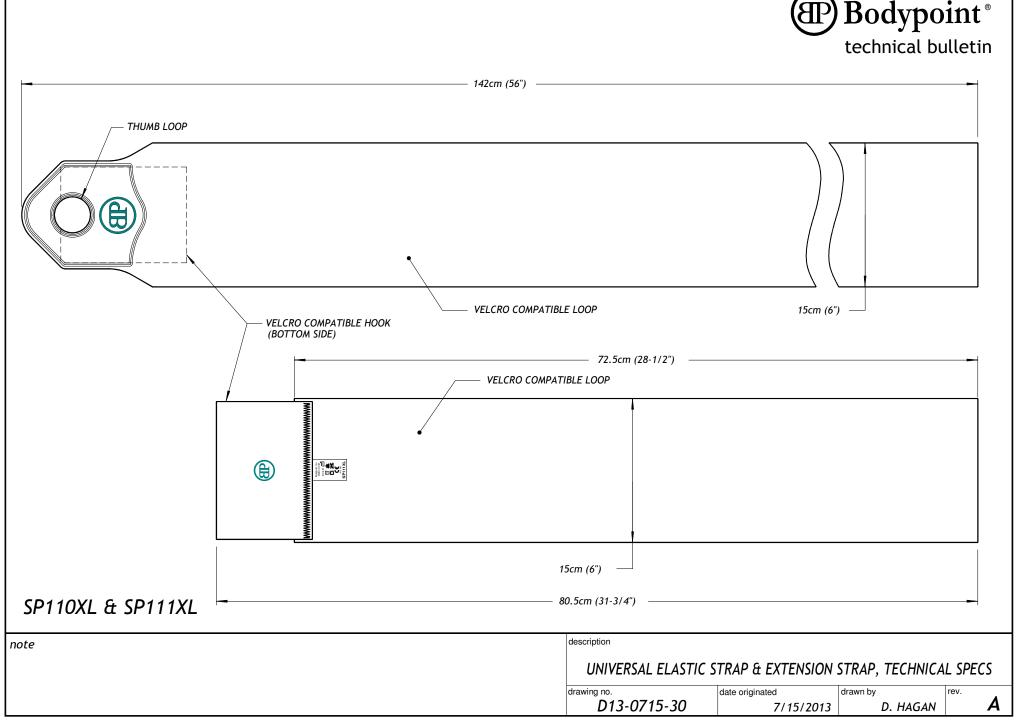


Bodypoint 558 1st Ave. South Seattle, WA 98104

www.bodypoint.com

sales@bodypoint.com





Bodypoint 558 1st Ave. South Seattle, WA 98104

USA

tel (206)405-4555 fax (206)405-4556

www.bodypoint.com

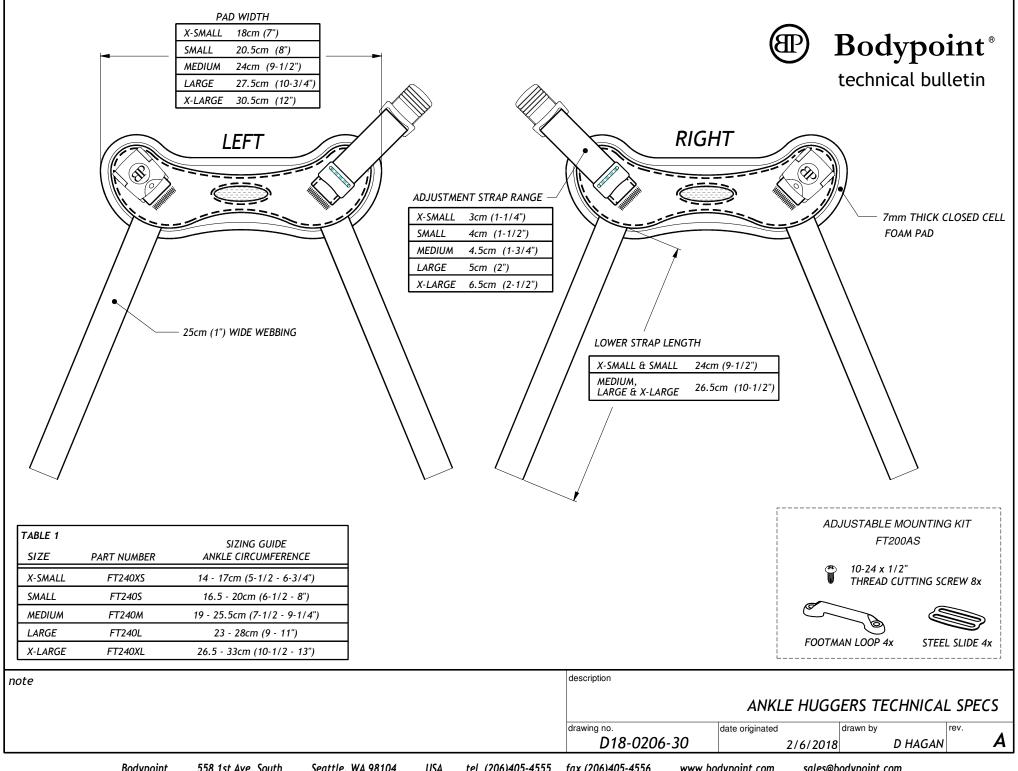
sales@bodypoint.com



# MAINTIENS

#### DE CHEVILLES



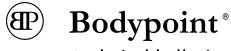


Bodypoint 558 1st Ave. South Seattle, WA 98104 USA tel (206)405-4555 fax (206)405-4556 www.bodypoint.com sales@bodypoint.com

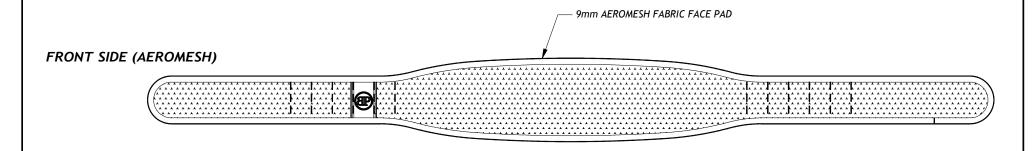


# AEROMESH

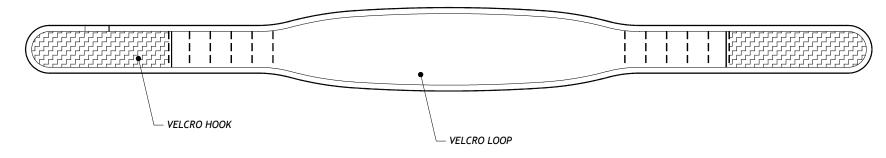




technical bulletin







PART NUMBER	SIZE
SP102S	SMALL
SP102M	MEDIUM
SP102L	LARGE

SHEET 1 of 2

note

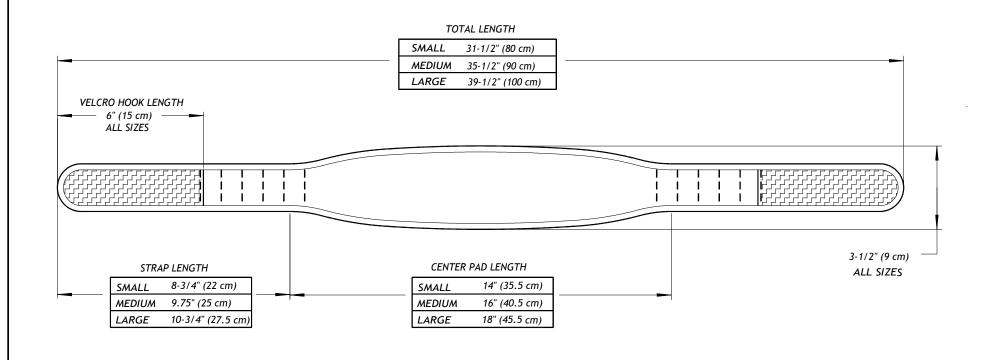
AEROMESH CALF STRAP, TECHNICAL SPECS

drawing no.

D11-0831-32 | date originated | drawn by | rev. | D. HAGAN | A

Bodypoint 558 1st Ave. South Seattle, WA 98104 USA tel (206)405-4555 fax (206)405-4556 www.bodypoint.com sales@bodypoint.com





SHEET 2 of 2

note

AEROMESH CALF STRAP, TECHNICAL SPECS

drawing no.
D11-0831-32

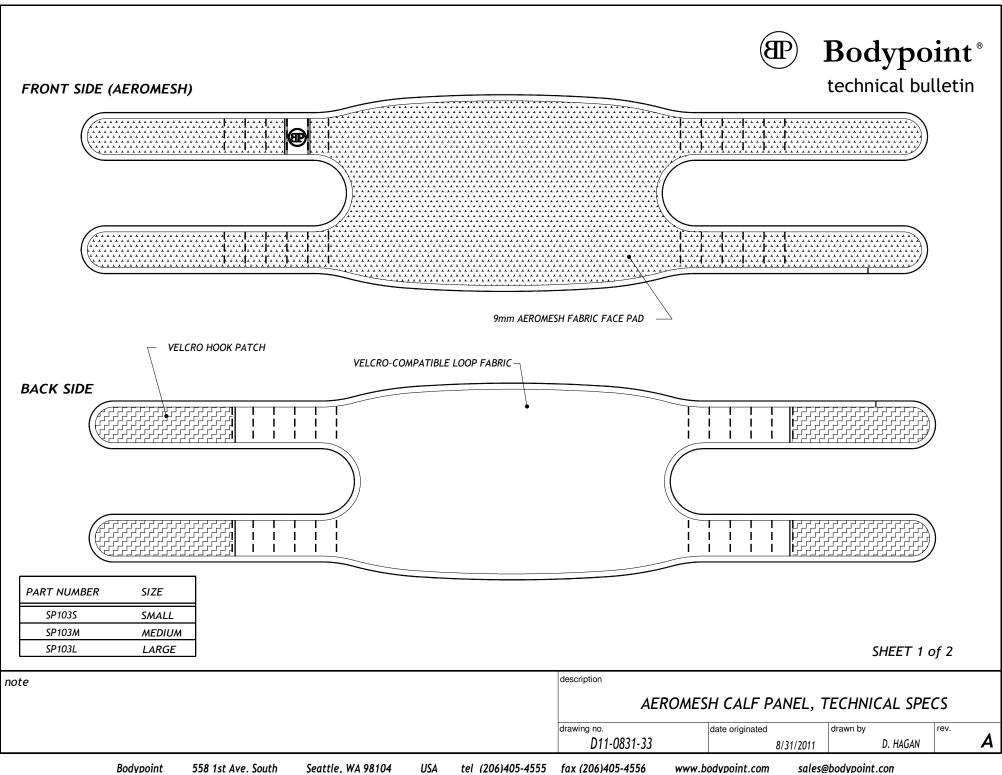
date originated drawn by rev.
D 11-0831-32

8/31/2011

D. HAGAN

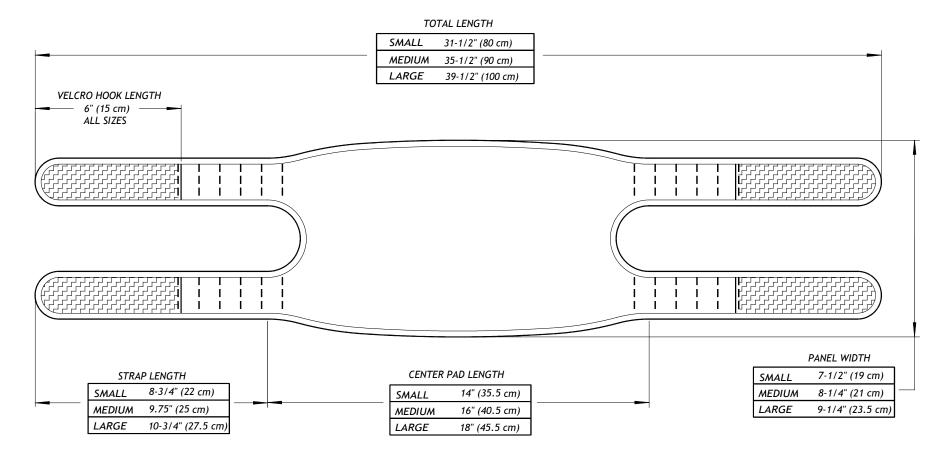
A

Bodypoint 558 1st Ave. South Seattle, WA 98104 USA tel (206)405-4555 fax (206)405-4556 www.bodypoint.com sales@bodypoint.com





technical bulletin



SHEET 2 of 2

AEROMESH CALF PANEL, TECHNICAL SPECS

drawing no.
D11-0831-33

date originated drawn by rev.
D. HAGAN

A

USA



